OKLAHOMA HORSE RACING COMMISSION STATISTICAL REPORT OF OPERATIONS REMINGTON PARK – MIXED RACE MEETING MARCH 19, 2005 THROUGH JUNE 5, 2005



Jeff A. McMahan State Auditor and Inspector

July 7, 2005

TO THE MEMBERS OF THE OKLAHOMA HORSE RACING COMMISSION

Transmitted herewith is the Statistical Report of Operations for Remington Park – Mixed Race Meeting, March 19, 2005 through June 5, 2005, which is the result of our monitoring and data accumulation.

We wish to take this opportunity to express our appreciation for the assistance and cooperation extended to our office during this time.

The Office of the State Auditor and Inspector is committed to serve the public interest by providing independent oversight by issuing reports that serve as a management tool to the state. Our goal is to ensure a government, which is accountable to the people of the State of Oklahoma.

Sincerely,

JEFF A. McMAHAN, CFE State Auditor and Inspector

OKLAHOMA HORSE RACING COMMISSION STATISTICAL REPORT OF OPERATIONS REMINGTON PARK – MIXED RACE MEETING MARCH 19, 2005 THROUGH JUNE 5, 2005

TABLE OF CONTENTS

	PAGE
INTRODUCTORY COMMENTS	ii
STATE AUDITOR AND INSPECTOR LETTER	1
DISTRIBUTION SUMMARY OF NET WAGERED	2
DISTRIBUTION SUMMARY OF NET WAGERED - SIMULCAST DAYS	3
NET WAGERED BY POOL	4
NET WAGERED BY BREED	5
NUMBER OF RACES BY BREED	6
OTHER STATISTICAL INFORMATION	7
PRIOR YEAR COMPARISON OF DISTRIBUTION SUMMARY OF NET WAGERED	8
PRIOR YEAR COMPARISON OF NET WAGERED BY POOL	9
PRIOR YEAR COMPARISON OF NET WAGERED BY BREED	10
PRIOR YEAR COMPARISON OF NUMBER OF RACES BY BREED	11
PRIOR YEAR COMPARISON OF OTHER STATISTICAL INFORMATION	12
ENDNOTES	13
APPENDIX	14

INTRODUCTORY COMMENTS

Statistical data and information contained herein are for presentation purposes only. Summations may differ due to rounding.

Statistical data compiled for this report is presented as a summary of wagers (handle), distribution of fees, commissions, and purses for each race meeting by association or fair. This compilation of statistical data does not purport to replace any association or independent auditor's end-of-meet conclusions.

Data contained in this report was compiled from the American Tote Company located at Remington Park.

Reference notes behind titles (See Note) indicate clarifying data in the Endnotes of this report.

A glossary of report terms, titles, and headings can be found in the Appendix.



Jeff A. McMahan State Auditor and Inspector

TO THE MEMBERS OF THE OKLAHOMA HORSE RACING COMMISSION

We compiled the information presented in this report from the statistical data obtained from the American Tote Company located at Remington Park for the Mixed Race Meeting for March 19, 2005 through June 5, 2005.

We were not engaged to perform an audit in accordance with generally accepted auditing standards, the objective of which would be the expression of an opinion on specified elements or accounts. Accordingly, we do not express such an opinion. This report relates only to the procedures specified above and does not extend to any financial statements of the racetracks taken as a whole.

In planning and performing these procedures, we considered the internal control structure of the pari-mutuel departments; however, our procedures were substantially less in scope than the procedures we would have applied if we had been engaged to express an opinion on the internal controls. Accordingly, we do not express an opinion on their internal control structure.

Sincerely,

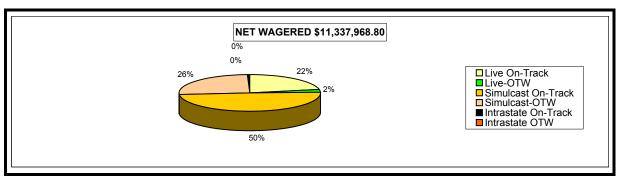
JEFF A. McMAHAN, CFE State Auditor and Inspector

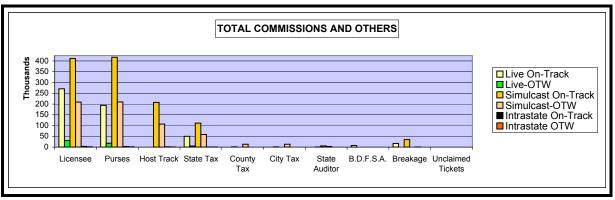
4. MMahan

June 23, 2005

OKLAHOMA HORSE RACING COMMISSION STATISTICAL REPORT OF OPERATIONS REMINGTON PARK - MIXED BREED RACE MEETING DISTRIBUTION SUMMARY OF NET WAGERED-LIVE DAYS MARCH 19, 2005 THROUGH JUNE 5, 2005

			Live Da	VS			
	Live	9	Simul		Intras	state	Grand
	On-Track	OTW	On-Track	OTW	On-Track	OTW	Total
						·	
NET WAGERED	\$2,499,299.50	\$259,052.70	\$5,579,306.60	\$2,943,817.00	\$36,761.00	\$19,726.00	\$11,337,962.80
COMMISSIONS:							
Licensee	270,799.32	30,546.56	411,658.91	209,202.30	3,338.09	1,642.08	927,187.26
Purses	193,894.27	18,382.62	417,238.34	210,025.57	2,529.11	1,427.42	843,497.33
Host Track	0.00	0.00	207,589.64	106,818.04	1,470.44	789.04	316,667.16
State Tax	49,985.99	5,181.05	111,586.14	58,876.36	735.22	394.52	226,759.28
County Tax	0.00	1,165.74	0.00	13,247.18	0.00	88.77	14,501.68
City Tax	0.00	1,165.74	0.00	13,247.18	0.00	88.77	14,501.68
State Auditor	0.00	259.05	5,579.31	2,943.82	0.00	19.73	8,801.90
Breeding Development Fund							
Special Account (B.D.F.S.A.)	7,689.06	0.00	0.00	0.00	121.82	0.00	7,810.88
OTHERS:							
Breakage	17,054.43	0.00	34,821.74	0.00	203.87	0.00	52,080.04
Unclaimed Tickets	0.00	0.00	0.00	0.00	0.00	0.00	0.00
TOTAL COMMISSIONS							
AND OTHERS:	539,423.07	56,700.76	1,188,474.08	614,360.44	8,398.55	4,450.32	2,411,807.21
NET PAID TO THE PUBLIC	\$1,959,876.43	\$202,351.94	\$4,390,832.52	\$2,329,456.56	\$28,362.45	\$15,275.68	\$8,926,155.59

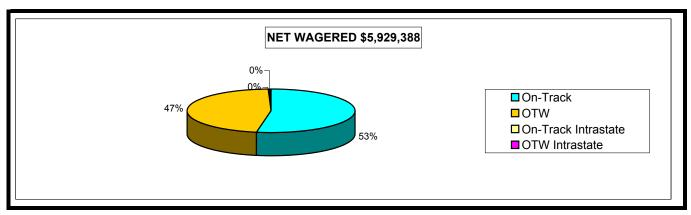


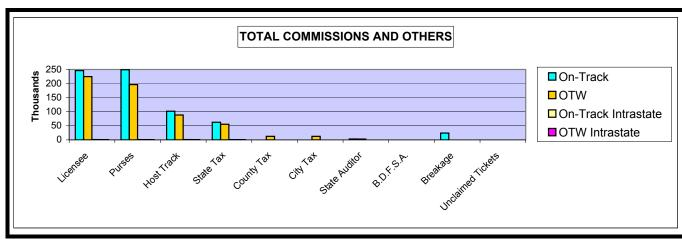


OKLAHOMA HORSE RACING COMMISSION STATISTICAL REPORT OF OPERATIONS

REMINGTON PARK - MIXED BREED RACE MEETING DISTRIBUTION SUMMARY OF NET WAGERED-SIMULCAST DAYS MARCH 19, 2005 THROUGH JUNE 5, 2005

		Simulcas	t Days		
	Simulca	st	Intrasta	ate	Grand
	On-Track	OTW	On-Track	OTW	Total
NET WAGERED	\$3,129,973.90	\$2,771,095.10	\$15,903.00	\$12,416.00	\$5,929,388.00
COMMISSIONS:					
Licensee	246,050.57	224,799.33	1,192.00	965.08	473,006.98
Purses	249,180.66	196,249.96	908.76	880.45	447,219.83
Host Track	101,632.07	88,236.97	1,097.11	442.98	191,409.13
State Tax	62,599.49	55,421.91	254.02	248.32	118,523.74
County Tax	0.00	12,469.93	71.56	55.87	12,597.36
City Tax	0.00	12,469.93	71.56	55.87	12,597.36
State Auditor	3,129.97	2,771.10	15.90	12.42	5,929.39
Breeding Development Fund					
Special Account (B.D.F.S.A.)	0.00	0.00	45.75	0.00	45.75
OTHERS:					
Breakage	24,213.46	0.00	118.75	0.00	24,332.21
Unclaimed Tickets	0.00	0.00	0.00	0.00	0.00
TOTAL COMMISSIONS	****	4 =00 440 40	^ ^ 10	40.000.00	24 22 224
AND OTHERS:	\$686,806.22	\$592,419.12	\$3,775.42	\$2,660.99	\$1,285,661.75
NET PAID TO THE PUBLIC	\$2,443,167.68	\$2,178,675.98	\$12,127.58	\$9,755.01	\$4,643,726.25

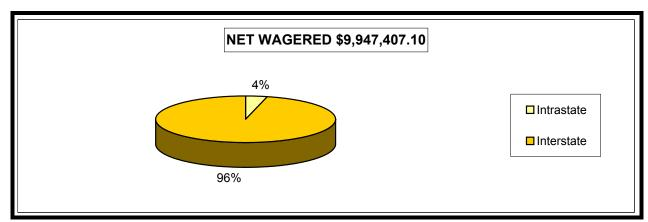


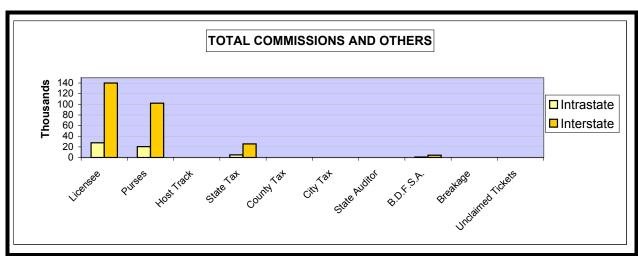


OKLAHOMA HORSE RACING COMMISSION STATISTICAL REPORT OF OPERATIONS

REMINGTON PARK - MIXED BREED RACE MEETING DISTRIBUTION SUMMARY OF NET WAGERED-GUEST FACILITIES MARCH 19, 2005 THROUGH JUNE 5, 2005

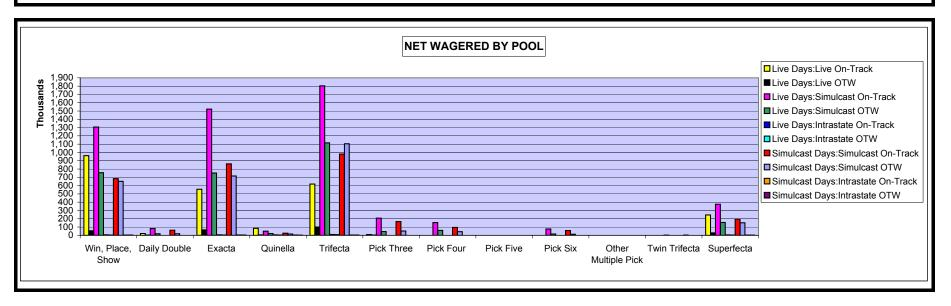
	Guest F (See N	lote 1)	Grand
	Intrastate	Interstate	Total
NET WAGERED	\$376,974.00	\$9,570,433.10	\$9,947,407.10
COMMISSIONS:			
Licensee	27,667.26	139,909.76	167,577.02
Purses	20,456.51	101,986.94	122,443.45
Host Track	0.00	0.00	0.00
State Tax	5,026.57	25,538.23	30,564.80
County Tax	0.00	0.00	0.00
City Tax	0.00	0.00	0.00
State Auditor	0.00	0.00	0.00
Breeding Development Fund			
Special Account (B.D.F.S.A.)	947.46	4,390.68	5,338.14
OTHERS:			
Breakage	0.00	0.00	0.00
Unclaimed Tickets	0.00	0.00	0.00
Cholamica Florets	0.00	0.00	0.00
TOTAL COMMISSIONS			
AND OTHERS:	\$54,097.80	\$271,825.61	\$325,923.41





OKLAHOMA HORSE RACING COMMISSION STATISTICAL REPORT OF OPERATIONS REMINGTON PARK - MIXED BREED RACE MEETING NET WAGERED BY POOL MARCH 19, 2005 THROUGH JUNE 5, 2005

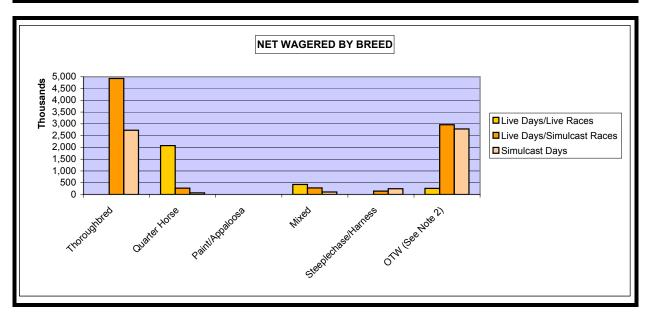
			Live	Days				Simulcas	st Days				
	Live R	aces	Simulcas	t Races	Intrast	ate	Simulcas	t Races	Intras	tate	Tot	al	Grand
	On-Track	OTW	On-Track	OTW	On-Track	OTW	On-Track	OTW	On-Track	OTW	On-Track	OTW	Total
Win, Place, Show	\$961,501	\$54,937	\$1,306,297	\$755,919	\$6,640	\$4,142	\$684,529	\$651,282	\$2,348	\$3,190	\$2,961,315	\$1,469,470	\$4,430,785
Daily Double	22,193	2,021	82,087	19,464	390	2	61,978	19,154	106	0	166,754	40,641	207,395
Exacta	555,428	65,649	1,522,983	751,280	6,789	2,304	862,833	715,904	5,036	4,341	2,953,069	1,539,478	4,492,547
Quinella	84,851	5,353	50,319	22,086	6,090	2,475	25,759	16,431	2,702	1,152	169,721	47,497	217,218
Trifecta	618,735	100,028	1,803,525	1,115,928	11,061	8,502	980,122	1,105,322	3,631	2,853	3,417,074	2,332,633	5,749,707
Pick Three	10,074	1,484	207,482	46,411	0	0	166,066	51,889	0	0	383,622	99,784	483,406
Pick Four	0	0	154,160	60,194	0	0	95,095	44,500	0	0	249,255	104,694	353,949
Pick Five	0	0	0	0	0	0	0	0	0	0	0	0	0
Pick Six	0	0	76,946	16,565	0	0	57,614	13,666	0	0	134,560	30,231	164,791
Other Multiple Pick	0	0	0	0	0	0	0	0	0	0	0	0	0
Twin Trifecta	0	0	368	954	0	0	61	1,695	0	0	429	2,649	3,078
Superfecta	246,518	29,581	375,140	155,016	5,791	2,301	195,917	151,252	2,080	880	825,446	339,030	1,164,475
NET WAGERED	\$2,499,300	\$259,053	\$5,579,307	\$2,943,817	\$36,761	\$19,726	\$3,129,974	\$2,771,095	\$15,903	\$12,416	\$11,261,244	\$6,006,106	\$17,267,350



င်္ဂ

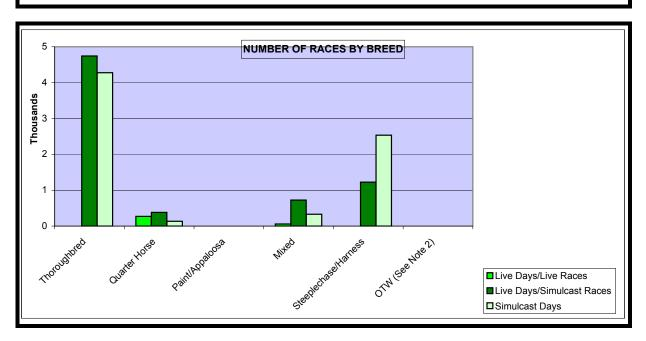
OKLAHOMA HORSE RACING COMMISSION STATISTICAL REPORT OF OPERATIONS REMINGTON PARK - MIXED BREED RACE MEETING NET WAGERED BY BREED MARCH 19, 2005 THROUGH JUNE 5, 2005

	Live Days Live Simulcast Races Races		Simulcast Days	Total Live Races	Total Simulcast Races	Grand Total
Thoroughbred	\$0	\$4,927,302	\$2,728,814	\$0	\$7,656,116	\$7,656,116
Quarter Horse	2,076,076	267,090	66,358	\$2,076,076	\$333,448	\$2,409,524
Paint/Appaloosa	0	0	0	\$0	\$0	\$0
Mixed	423,223	278,084	106,694	\$423,223	\$384,779	\$808,002
Steeplechase/Harness	0	143,591	244,011	\$0	\$387,602	\$387,602
OTW (See Note 2)	259,053	2,963,543	2,783,511	\$259,053	\$5,747,054	\$6,006,107
			_	_	_	
NET WAGERED	\$2,758,352	\$8,579,611	\$5,929,388	\$2,758,352	\$14,508,999	\$17,267,351



OKLAHOMA HORSE RACING COMMISSION STATISTICAL REPORT OF OPERATIONS REMINGTON PARK - MIXED BREED RACE MEETING NUMBER OF RACES BY BREED MARCH 19, 2005 THROUGH JUNE 5, 2005

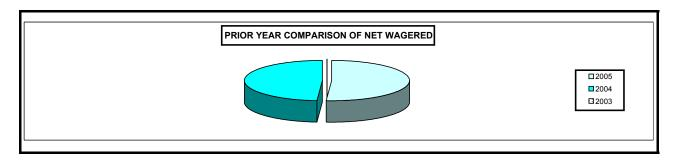
	Live	e Days		Total	Total	
	Live Races	Simulcast Races	Simulcast Days	Live Races	Simulcast Races	Grand Total
Thoroughbred	0	4,743	4,276	0	9,019	9,019
Quarter Horse	269	382	133	269	515	784
Paint/Appaloosa	0	0	0	0	0	0
Mixed	58	725	331	58	1,056	1,114
Steeplechase/Harness	0	1,224	2,534	0	3,758	3,758
OTW (See Note 2)	0	0	0	0	0	0
NET WAGERED	327	7,074	7,274	327	14,348	14,675



OKLAHOMA HORSE RACING COMMISSION STATISTICAL REPORT OF OPERATIONS

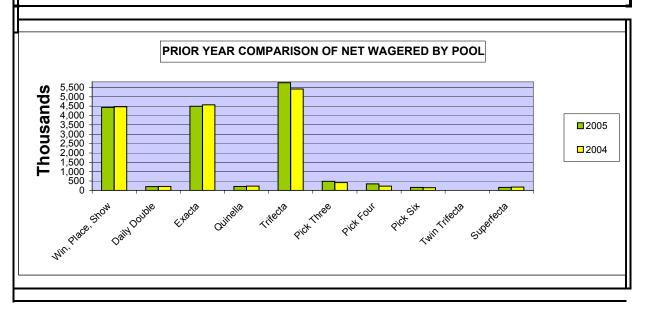
REMINGTON PARK - MIXED BREED RACE MEETING
PRIOR YEAR COMPARISON - DISTRIBUTION SUMMARY OF NET WAGERED
MARCH 19, 2005 THROUGH JUNE 5, 2005

	2005	2004	2003	2005 to 2004 Increase (Decrease)	% Change	2004 to 2003 increase (Decrease)	% Change
NET WAGERED	\$17,267,351	\$16,544,051	n/a	\$723,300	4%	n/a	n/a
COMMISSIONS:							
Licensee	1,567,771.26	1,390,244.57	n/a	177,526.69	13%	n/a	n/a
Purses	1,413,160.61	1,299,647.09	n/a	113,513.52	9%	n/a	n/a
Host Track	508,076.29	498,233.04	n/a	9,843.25	2%	n/a	n/a
State Tax	375,847.82	348,507.20	n/a	27,340.62	8%	n/a	n/a
County Tax (See Note 4)	27,099.04	28,084.59	n/a	(985.55)	-4%	n/a	n/a
City Tax (See Note 4)	27,099.04	28,084.59	n/a	(985.55)	-4%	n/a	n/a
State Auditor Breeding Development Fund	14,731.29	16,508.41	n/a	(1,777.12)	-11%	n/a	n/a
Special Account	13,194.77	10,156.39	n/a	3,038.38	30%	n/a	n/a
OTHERS:							
Breakage	76,412.25	83,765.84	n/a	(7,353.59)	-9%	n/a	n/a
Unclaimed Tickets	0.00	0.00	n/a	0.00	0%	n/a	n/a
TOTAL COMMISSIONS AND							
OTHERS	4,023,392.38	3,703,231.72	n/a	320,160.66	8.65%	n/a	n/a
TOTAL COMMISSIONS RECEIVED FROM GUEST							
FACILITIES	325,923.41	194,555.74	n/a	131,367.67	67.52%	n/a	n/a
NET PAID TO THE PUBLIC	\$17,593,274.2	\$16,738,606.7	n/a	854,667.47	5.11%	n/a	n/a



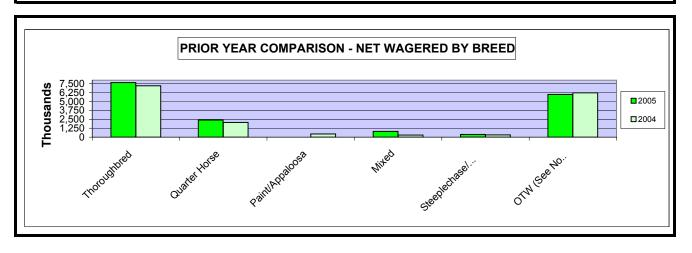
OKLAHOMA HORSE RACING COMMISSION STATISTICAL REPORT OF OPERATIONS REMINGTON PARK - MIXED BREED RACE MEETING PRIOR YEAR COMPARISON - NET WAGERED BY POOL MARCH 19, 2005 THROUGH JUNE 5, 2005

	2005	2004	2003	2005 to 2004 Increase (Decrease)	% Change	2004 to 2003 increase (Decrease)	% Change
Win, Place, Show	\$4,430,785	\$4,471,689	n/a	-\$40,904	-1%	n/a	n/a
Daily Double	\$207,395	215,955	n/a	-8,560	-4%	n/a	n/a
Exacta	\$4,492,547	4,573,429	n/a	-80,882	-2%	n/a	n/a
Quinella	\$217,218	234,886	n/a	-17,668	-8%	n/a	n/a
Trifecta	\$5,749,707	5,415,159	n/a	334,548	6%	n/a	n/a
Pick Three	\$483,406	422,474	n/a	60,932	14%	n/a	n/a
Pick Four	\$353,949	230,305	n/a	123,644	54%	n/a	n/a
Pick Five	\$0	0	n/a	0	0%	n/a	n/a
Pick Six	\$164,791	141,532	n/a	23,259	16%	n/a	n/a
Other Multiple Pick	\$0	0	n/a	0	0%	n/a	n/a
Twin Trifecta	\$3,078	1,064	n/a	2,014	189%	n/a	n/a
Superfecta	\$1,164,475	837,558	n/a	326,917	39%	n/a	n/a
NET WAGERED	\$17,267,350	\$16,544,051	n/a	\$723,299	4%	n/a	n/a



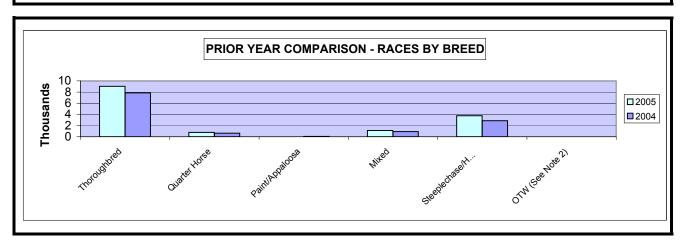
OKLAHOMA HORSE RACING COMMISSION STATISTICAL REPORT OF OPERATIONS REMINGTON PARK - MIXED BREED RACE MEETING PRIOR YEAR COMPARISON - NET WAGERED BY BREED MARCH 19, 2005 THROUGH JUNE 5, 2005

	2005	2004	2003	2005 to 2004 Increase (Decrease)	% Change	2004 to 2003 increase (Decrease)	% Change
Thoroughbred	\$7,656,116	\$7,206,810	n/a	\$449,306	6%	n/a	n/a
Quarter Horse	2,409,524	2,076,696	n/a	332,828	16%	n/a	n/a
Paint/Appaloosa	0	440,254	n/a	(440,254)	-100%	n/a	n/a
Mixed	808,002	287,369	n/a	520,633	181%	n/a	n/a
Steeplechase/Harness	387,602	307,979	n/a	79,623	26%	n/a	n/a
OTW (See Note 2)	6,006,107	6,224,943	n/a	(218,836)	-4%	n/a	n/a
NET WAGERED	\$17,267,351	\$16,544,051	n/a	\$723,300	4%	n/a	n/a



OKLAHOMA HORSE RACING COMMISSION STATISTICAL REPORT OF OPERATIONS REMINGTON PARK - MIXED BREED RACE MEETING PRIOR YEAR COMPARISON - NUMBER OF RACES BY BREED MARCH 19, 2005 THROUGH JUNE 5, 2005

	2005	2004	2003		2005 to 2004 Increase (Decrease)	% Change	2004 to 2003 increase (Decrease)	% Change
Thoroughbred	9,019	7,844	n/a		1,175	15%	n/a	n/a
Quarter Horse	784	643	n/a		141	22%	n/a	n/a
Paint/Appaloosa	0	62	n/a		(62)	-100%	n/a	n/a
Mixed	1,114	926	n/a		188	20%	n/a	n/a
Steeplechase/Harness	3,758	2,867	n/a		891	31%	n/a	n/a
OTW (See Note 2)	0	0	n/a		0	0%	n/a	n/a
NET WAGERED	14,675	12,342		0	2,333	19%	n/a	n/a



OKLAHOMA HORSE RACING COMMISSION STATISTICAL REPORT OF OPERATIONS REMINGTON PARK - MIXED BREED RACE MEETING PRIOR YEAR COMPARISON - STATISTICAL INFORMATION MARCH 19, 2005 THROUGH JUNE 5, 2005

	2005	2004	2003	2005 to 2004 Increase	%	2004 to 2003 increase	%
	2003	2004	2003	(Decrease)	Change	(Decrease)	Change
Net Wagered	\$17,267,351	\$16,544,051	n/a	723,300	0.04	n/a	n/a
Attendance	68,931.00	59,928.00	n/a	9,003.00	0.15	n/a	n/a
Average Daily Attendance	872.54	820.93	n/a	51.61	0.06	n/a	n/a
Number of Race Days	79.00	73.00	n/a	6.00	0.08	n/a	n/a
Average Daily Handle	\$218,574.06	\$226,630.84	n/a	(\$8,056.77)	-0.04	n/a	n/a
Average Daily Wagered Per Capita	\$250.50	\$276.07	n/a	(\$25.56)	-0.09	n/a	n/a
LIVE RACES Average Wagered Per Race:							
Thoroughbred	\$0.00	\$0.00	n/a	\$0.00	0.00	n/a	n/a
Quarter Horse	\$7,717.76	\$8,282.16	n/a	(\$564.40)	-0.07	n/a	n/a
Paint/Appaloosa	\$0.00	\$7,100.87	n/a	(\$7,100.87)	-1.00	n/a	n/a
Mixed	\$7,296.95	\$0.00	n/a	\$7,296.95	0.00	n/a	n/a
Steeplechase/Harness OTW	\$0.00 \$792.21	\$0.00 \$794.93	n/a	\$0.00	0.00	n/a	n/a
OTW	\$792.21	\$794.93	n/a	(\$2.72)	0.00	n/a	n/a
Average Races Per Day							
Thoroughbred	0.00	0	n/a	0.00	0.00	n/a	n/a
Quarter Horse	8.41	7.79	n/a	0.62	0.08	n/a	n/a
Paint/Appaloosa	0	2.21	n/a	(2.21)	-1.00	n/a	n/a
Mixed	1.81	0	n/a	1.81	0.00	n/a	n/a
Steeplechase/Harness	0.00	0	n/a	0.00	0.00	n/a	n/a
OTW	10.22	10	n/a	0.22	0.02	n/a	n/a
SIMULCAST RACES Average Wagered Per Race:							
Thoroughbred	\$848.89	\$918.77	n/a	(\$69.88)	-0.08	n/a	n/a
Quarter Horse	\$647.47	\$638.08	n/a	\$9.39	0.01	n/a	n/a
Paint/Appaloosa	\$0.00	\$0.00	n/a	\$0.00	0.00	n/a	n/a
Mixed	\$364.37	\$310.33	n/a	\$54.04	0.17	n/a	n/a
Steeplechase/Harness	\$103.14	\$107.42	n/a	(\$4.28)	-0.04	n/a	n/a
OTW	\$400.55	\$497.63	n/a	(\$97.08)	-0.20	n/a	n/a
Average Races Per Day							
Thoroughbred	114.16	107.45	n/a	6.71	0.06	n/a	n/a
Quarter Horse	6.52	5.82	n/a	0.70	0.12	n/a	n/a
Paint/Appaloosa	0.00	0.00	n/a	0.00	0.00	n/a	n/a
Mixed Steeplechase/Harness	13.37 47.57	12.68 39.27	n/a n/a	0.69 8.30	0.05 0.21	n/a n/a	n/a n/a
OTW	181.62	165.23	n/a	16.39	0.21	n/a	n/a
Federal Income Tax Withheld	79,650.00	71,505.00	n/a	\$8,145.00	0.11	n/a	n/a
State Income Tax Withheld	12,732.00	11,430.00	n/a	\$1,302.00	0.11	n/a	n/a

ENDNOTES

NOTE 1

Handle for guest facilities are not considered a part of the total net wagered. Intrastate guest commissions are also reported as a Host payment from another in-state racing facility.

NOTE 2

Wagers and number of races placed at OTW sites are not available by breed at this time.

NOTE 3

2004 unclaimed tickets will be reported in the year-end report for all tracks.

NOTE 4

City and County tax amounts represent both live and simulcast races.

NOTE 5

Race day number totals, net wagered and attendance is a compilation of on-track and OTW amounts. Therefore, care must be taken when interpreting and analyzing averages.

APPALOOSA HORSE RACING The form of horse racing in which each participating horse is an Appaloosa registered with the Appaloosa Horse Club or any successor organization and mounted by a Jockey.

ARABIAN HORSE RACING The form of horse racing in which each participating horse is an Arabian registered with the Arabian Horse Club Registry of America and approved by the Arabian Horse Racing Association of America or any successor organization, mounted by a Jockey, and engaged in races on the flat over a distance of not less then one-quarter (1/4) mile or more than four (4) miles.

ATTENDANCE Attendance at licensed Oklahoma wagering sites as reported by individual associations or fairs.

BREEDING DEVELOPMENT FUND SPECIAL ACCOUNT (B.D.F.S.A.) All monies received by the Commission for deposit in the fund as revenue received from commissions on exotic wagering as determined by Oklahoma Statutes.

BREAKAGE The odd cents by which the amount payable on each dollar wagered exceeds a multiple of ten cents.

COMMISSIONS Takeout or monies withheld from pari-mutuel wagering as prescribed by Oklahoma Statutes.

EXOTIC POOLS Means the total wagers under the pari-mutuel system on the finishing position of two or more horses on one race or on the finishing position on one or more horses for two or more races.

GUEST FACILITY An association authorized by the Commission to offer, sell, cash, redeem, or exchange pari-mutuel tickets on races being run at a host association.

HOST TRACK An association conducting a licensed pari-mutuel meeting from which authorized contests or entire performances are simulcast.

INTERSTATE Refers to between states, i.e. Wagering conducted by a betting system outside the State of Oklahoma on the results of one or more races running at an Oklahoma host association.

INTRASTATE Refers to within the State, i.e. the exchange of live racing programs between any Oklahoma racing associations for the purpose of wagering.

LICENSEE A pari-mutuel organization granted a license by the Oklahoma Horse Racing Commission to conduct pari-mutuel racing.

LOCAL TAX (CITY/COUNTY) Additional takeout designated for distribution to local municipalities. Local municipalities receive a distribution of total monies wagered at an off-track wagering facility as designated by law.

NET PAID TO PUBLIC Winnings from pari-mutuel wagers returned to the public.

NET WAGERED The Net Wagered column includes all common pool wagering accepted by Oklahoma organizational licenses on live and simulcast races.

OFF-TRACK WAGERING (OTW) Any organization licensee shall file with the Oklahoma Horse Racing Commission its plan to conduct pari-mutuel wagering at a facility or facilities located outside the organization licensee's racing enclosure.

OKLAHOMA BRED PROGRAM An accredited Oklahoma-Bred horse shall mean an Arabian, Appaloosa, Quarter, Paint, Pinto, Thoroughbred, and any other breed not otherwise specified in the Act, and which meets certain requirements.

ON-TRACK Refers to activity at the host track facility.

PAINT HORSE RACING The form of horse racing in which each participating horse is a Paint horse registered with the American Paint Horse Association or any successor organization and mounted by a Jockey.

PARI-MUTUEL A form of wagering on the outcome of horse races whereby wagers are placed into wagering pools; win, place, show, or other pools designating the finishing position of two or more horses in a race or races. When the outcome of the race or races has been declared official, wagers comprising each pool are distributed as winnings less the amounts retained as takeout: licensee, purses, host, etc.

PARI-MUTUEL SYSTEM OF WAGERING A form of wagering on the outcome of horse races in which those who wager purchase tickets of various denominations on a horse or horses.

PARI-MUTUEL TAX Tax portion of monies wagered retained by the State of Oklahoma from parimutuel wagering.

PER CAPITA Per capita, total wagers divided by total attendance.

PINTO HORSE RACING The form of horse racing in which each participating horse is a Pinto horse registered with the Pinto Horse Association of American, Inc., or any successor organization and mounted by a Jockey.

PURSES Portion of the takeout retained by horsemen from pari-mutuel wagering as determined by Oklahoma Statutes.

QUARTER HORSE RACING The form of horse racing in which each participating horse is a Quarter Horse registered with the American Quarter Horse Association or any successor organization, mounted by a Jockey, and engaged in a race on the flat.

RACE DAY A day during which horse races are conducted.

RACE MEETING The entire period of time not to exceed twenty (20) calendar days separating any race days for which an organization license has been granted to a person by the Commission to hold horse racing where a pari-mutuel system of wagering is conducted.

SIMULCAST Means audio-visual transmission of a race meeting to off-track betting systems for the purpose of accepting wagers on the results of horse racing events. May include the transmission of pari-mutuel wagering odds, amounts wagered and the payoffs of such events, and other horse racing programming relating to the racehorses or participants.

SIMULCAST DAYS Days when the organization licensee is not conducting live racing, the licensee may accept wagers on the results of not more than six out-of-state full racing programs.

STATE AUDITOR FEE The State Auditor and Inspector receives one-tenth of one percent (1/10th of 1%) of total monies wagered at the racing enclosure on out-of-state simulcast races as well as OTW facilities on all races.

THOROUGHBRED HORSE RACING The form of horse racing in which each participating horse is a Thoroughbred horse registered with The Jockey Club or any successor organization, mounted by a Jockey, and engaged in races on the flat.

UNCLAIMED TICKETS Tickets must be cashed within sixty (60) days after their purchase. Any unclaimed proceeds will be deposited into the Oklahoma Breeding Development Fund Special Account on a calendar quarterly basis.

WIN, PLACE, SHOW (WPS) The total wagers under the pari-mutuel system on any horse in a particular race to finish first, second, or third.